

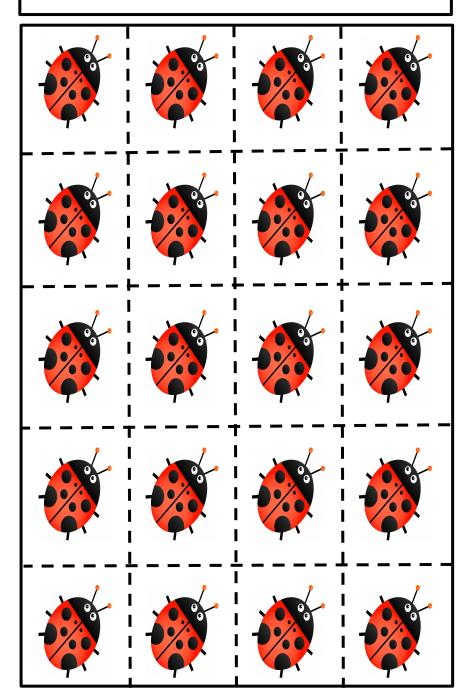


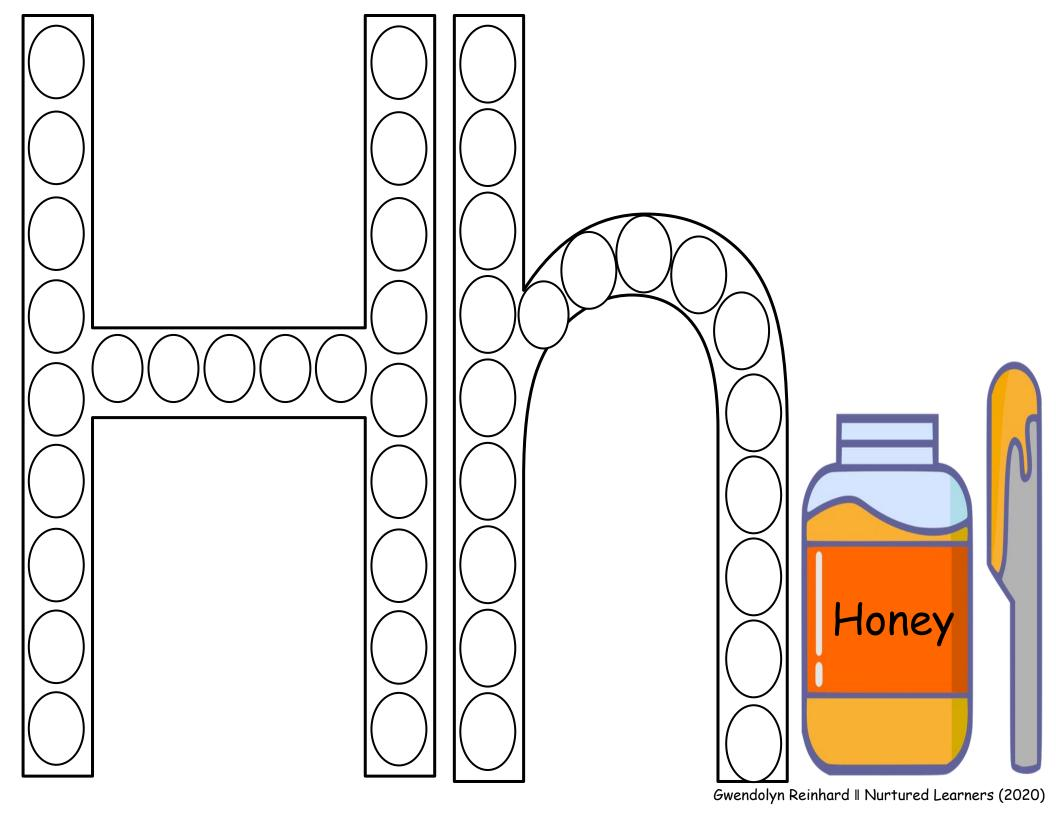
The <u>bumblebees</u> <u>buzz</u> on <u>by</u>, collecting pollen from the flowers.






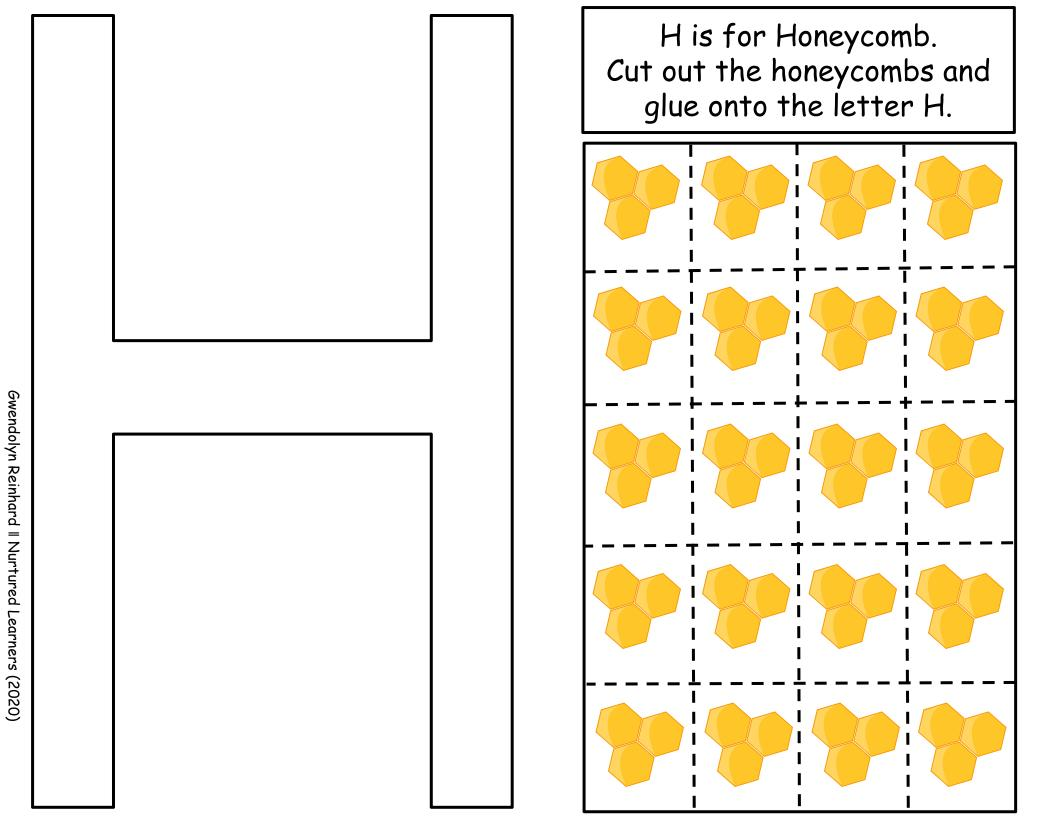
B is for Bug. Cut out the bugs and glue onto the letter B.





The bees are <u>happily</u> making <u>h</u>oney inside their <u>h</u>ives.

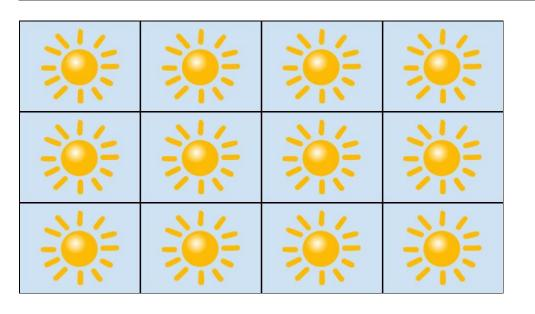





Springtime Matching Game - Bees, Bugs & Honey

Directions:

- 1. Print out the next two pages back-to-back. I suggest printing on white cardstock for durability. Optional: Laminate the cards for lots of matching game fun!
- 2. Cut out the cards.
- 3. Shuffle all of the cards. Turn each card over so you see the sun.
- 4. Take turns flipping over the cards to find each match.



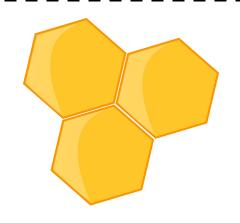




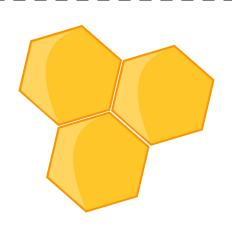
Gwendolyn Reinhard | Nurtured Learners (2020)



Gwendolyn Reinhard | Nurtured Learners (2020)




Gwendolyn Reinhard | Nurtured Learners (2020)



Gwendolyn Reinhard | Nurtured Learners (2020)



Gwendolyn Reinhard | Nurtured Learners (2020)




Gwendolyn Reinhard | Nurtured Learners (2020)




Gwendolyn Reinhard || Nurtured Learners (2020)




Gwendolyn Reinhard | Nurtured Learners (2020)




Gwendolyn Reinhard | Nurtured Learners (2020)



Gwendolyn Reinhard | Nurtured Learners (2020)



Gwendolyn Reinhard | Nurtured Learners (2020)



Gwendolyn Reinhard | Nurtured Learners (2020)